95X95 MM SOLID SURFACE MOUNTING PLATFORM

INSTALLATION SOLID SURFACE MOUNTING PLATFORM - STONE, WOOD, GLASS & OTHER SOLID SURFACES

DESCRIPTION:

Applications:

Solid surface mounting platforms are designed for wall installations and they contain an integrated back mounting enclosure that seamlessly integrates the Black Nova or Lutron Palladiom I Column Euro size devices into the TRUFIG mounting system. The mounting platforms are available in I/2" and 5/8" thicknesses and for a variety of wall coverings tile. The platform can accommodate solid surface materials from 3/8 to I-I/4" thick.

Flush Finish:

Platform technology allows for a zero-sightline, flush finish. Paint-ready Fascias provide flexible finishing options including pains and veneers.

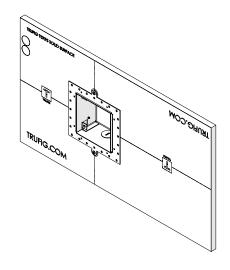
Fascias/Devices:

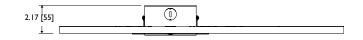
Accepts TRUFIG fascia for Lutron Palladiom I Column Euro size.

Also Accepts Black Nova 95 mm keypad.

Accessories:

Router Template - quicly and pricisley route Fascia opening in the fiels with a rigid Plexiglas router templatePlaster shims - adjusts the mud dam in 1/16" increments to accommodate up to 3/8" plaster thickness





20.5 [520.1]

TECHNICAL:

Materials:

Panel -Pressed Gypsum (fire class A, 95% recycled material) material is impact, mold and moisture resistant.

Enclosure - 18 GA Galvanized Steel.

Environment:

For indoor use only - mounting platform can be used in damp locations such as kitchens, back-splashes, and bathrooms.

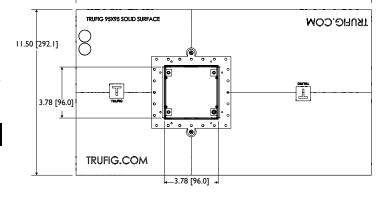
ORDERING INFO:

95x95 5/8 SOLID SURFACE MP

51242

95X95 1/2 SOLID SURFACE MP

52243



991 Calle Amanecer San Clemente, CA. 92673 (949) 492-7777

As part of its policy of continu-ous research and product devel-opment, the company reserves the right to change or withdraw specifications without pryor notice,

TRUFIG and the TRUFIG Logo are trademarks of Dana Innovations. © 2017 Dana Innovations. All rights reserved.



TYPE:
CATALOG:
PROJECT:
DATE:

TRUFIG.COM